RESEARCH ARTICLE

Open Access

Constructing fine-grained entity recognition corpora based on clinical records of traditional Chinese medicine



Tingting Zhang¹⁺, Yaqiang Wang^{2*+}, Xiaofeng Wang², Yafei Yang² and Ying Ye^{1*}

Abstract

Background: In this study, we focus on building a fine-grained entity annotation corpus with the corresponding annotation guideline of traditional Chinese medicine (TCM) clinical records. Our aim is to provide a basis for the fine-grained corpus construction of TCM clinical records in future.

Methods: We developed a four-step approach that is suitable for the construction of TCM medical records in our corpus. First, we determined the entity types included in this study through sample annotation. Then, we drafted a fine-grained annotation guideline by summarizing the characteristics of the dataset and referring to some existing guidelines. We iteratively updated the guidelines until the inter-annotator agreement (IAA) exceeded a Cohen's kappa value of 0.9. Comprehensive annotations were performed while keeping the IAA value above 0.9.

Results: We annotated the 10,197 clinical records in five rounds. Four entity categories involving 13 entity types were employed. The final fine-grained annotated entity corpus consists of 1104 entities and 67,799 tokens. The final IAAs are 0.936 on average (for three annotators), indicating that the fine-grained entity recognition corpus is of high quality.

Conclusions: These results will provide a foundation for future research on corpus construction and named entity recognition tasks in the TCM clinical domain.

Keywords: TCM clinical records, Fine-grained annotation, Named entity recognition, Corpus construction, Guideline development

Background

Chinese electronic medical records (EMRs) contain much information about clinical diagnoses and treatment events. Since the publication of the *Basic Norms of Electronic Medical Records* in China, a solid body of data has been generated as a result of the unprecedented expansion of EMRs. Traditional Chinese medicine (TCM)

* Correspondence: yaqwang@cuit.edu.cn; yeyingtcm@163.com

¹Tingting Zhang and Yaqiang Wang contributed equally to this work. ²College of Software Engineering, Chengdu University of Information Technology, No. 24, Xue Fu Road, Chengdu 610225, People's Republic of China

¹Basic Medical School, Chengdu University of Traditional Chinese Medicine, No. 37, Shi Er Qiao Road, Chengdu 610075, People's Republic of China



is a unique and complicated medical system that has been developed over thousands of years [1]. It is becoming a complementary and alternative medical system in Western countries. Although the Chinese Ministry of Health has issued a series of relevant regulations [2], TCM records contain a large amount of clinical information, such as the chief complaint, four diagnoses, and treatment measures, stored as unstructured data in the clinical narrative. Unfortunately, these unstructured data are difficult to use directly in clinical practice.

With the continuous development of information technology, much of the knowledge contained in large-scale TCM clinical records has been increasingly mined for

© The Author(s). 2020 **Open Access** This article is licensed under a Creative Commons Attribution 4.0 International License, which permits use, sharing, adaptation, distribution and reproduction in any medium or format, as long as you give appropriate credit to the original author(s) and the source, provide a link to the Creative Commons licence, and indicate if changes were made. The images or other third party material in this article are included in the article's Creative Commons licence, unless indicated otherwise in a credit line to the material. If material is not included in the article's Creative Commons licence and your intended use is not permitted by statutory regulation or exceeds the permitted use, you will need to obtain permission directly from the copyright holder. To view a copy of this licence, visit http://creativecommons.org/licenses/by/4.0/. The Creative Commons Public Domain Dedication waiver (http://creativecommons.org/publicdomain/zero/1.0/) applies to the data made available in this article, unless otherwise stated in a credit line to the data.

data-driven medical studies, clinical decision making, and health management. Natural language processing (NLP) techniques, which assist the automatic processing and analysis of EMRs, have become increasingly used in the field of TCM analysis in recent years [3]. Named entity recognition (NER) [4, 5] is a high-level task in NLP, and a human-annotated entity corpus is an indispensable resource for training automated NER systems and testing their performance. In English, some medical knowledge bases, such as terminology systems like the Unified Medical Language System [6], clinical ontology systems like the Systematized Nomenclature of Medicine-Clinical Terms (SNOMED CT) [7], and medical databases like DrugBank [8], contribute to NER in clinical records. In China, some resources have been developed for NER tasks in the Chinese clinical domain; for example, the Traditional Chinese Medicine Language System (TCMLS) standardizes the terminology of TCM. Currently, some entity types in Chinese clinical records, such as medications, anatomy, treatments, tests, symptoms, body parts, temporal words, drugs, and operations [5, 9-13] have already been annotated. However, to the best of our knowledge, open Chinese annotated corpora rarely include TCM clinical records. The lack of TCM clinical datasets is partly due to concerns regarding patients' privacy as well as concerns about revealing unfavorable institutional practices [14], so these records are very private and scarce; another reason is the high complexity of Chinese clinical text analysis. This type of text has sublanguage features [15], so the characteristics of raw TCM free-text clinical records are very different from the characteristics of common texts in the Chinese language. For instance, the text has a narrative form, uses a concise style similar to classical Chinese, and employs nonstandard descriptions [16]. Hence, constructing a corpus of TCM clinical records remains difficult, and the electronic capture or retrieval of TCM clinical text data has been a challenge; thus, research into NLP tasks on TCM clinical free text is still at a preliminary stage.

Currently, most of the relevant studies, such as [5, 10, 11], do not present a standardized process-based approach to the construction of a corpus, especially in the steps of data selection, guideline drafting, and annotation. To date, there is no existing fine-grained annotation schema applicable to the TCM clinical domain. Hence, this study focuses on a fine-grained corpus construction method that is suitable for the clinical free text of TCM. On the basis of existing approaches, we propose a four-step method to make the entire process clear, replicable, and consistent. Fine-grained annotation guidelines for TCM clinical text were also developed. The statistical analysis indicates that the method and guidelines are appropriate and effective. The results of this study will provide a foundation for future research

into corpus construction and effective NER tasks in the TCM clinical domain.

Related work

In recent years, research on clinical EMRs has become a popular topic [17]. Studies on English EMR entity corpora began early, and text mining and NLP applications, algorithms, and corpora in the English language are relatively mature. There are some well-known publicly available annotated corpora, such as GENIA (Genome Information Acquisition) [18] for data mining and information extraction in the molecular biology domain, NCBI (National Center for Biotechnology Information) Disease [19] for disease names and adverse effects, and drug-drug interactions (DDI) [20] for pharmacological substances and drug interactions. Moreover, the integrating biology and the bedside (i2b2) challenges have contributed to clinical NLP studies. For instance, i2b2 organized challenges on the extraction of medical information from English discharge summaries in 2009 and 2010: the concepts of extraction involve drugs, doses, duration, medical problems, treatment, and testing. Since 2006, i2b2 has released nine corpora for evaluating EMR information extraction. Based on these corpora, great strides have been made in NER research on English discharge summaries. The annotation schemes and evaluation methods of corpus construction in English possess high reference value for Chinese clinical notes. Despite this, the development of corpus construction in Chinese medicine has fallen behind that of English Western medicine, and the availability of large corpora in Chinese is currently limited. Influenced by the rapidly developing English medical corpora, the drive to construct Chinese medical corpora has gradually begun to move forward. The major annotated corpora of Chinese medical notes are summarized in Table 1 and described in detail in the following section.

Chinese clinical entity recognition corpus construction

Based on the concept annotation guidelines from the 2010 i2b2 challenge, Xu et al. [9] labeled a standard corpus of 336 Chinese discharge summaries (medications, anatomy, medical problems, treatments, and tests) in 2014. The annotation work consisted of two rounds; the first round was completed by three annotators with the relevant domain background, and the second round was conducted by three annotators with backgrounds in computer linguistics. The results were refined and the final gold standard was obtained by combining the results of the first two rounds. Lei et al. [5] constructed an annotated entity corpus of 400 discharge summaries and 400 admission notes. The guidelines were similar to those used in the 2010 i2b2 NLP challenge, but the "treatments" were divided into "procedures" and "medications." Moreover, Wang et al. [22] annotated the text with 12 elements required by doctors from free-text

Year	Author	Scale and target	Entities	Fine- grained	TCM clinical texts
2014	Xu et al. [9]	336 Chinese discharge summaries of 71,355 words	Medication, anatomy, medical problems, treatments, and tests	Ν	Ν
2014	Lei et al. [5]	400 admission notes and 400 discharge summaries	Clinical problems, procedures, laboratory tests, and medications	Ν	Ν
2014	Wang et al. [21]	11,613 clinical records	Symptoms	Ν	Y
2014	Wang et al. [22]	115 EMRs	115 documents on tumor-related information from the notes of hepatic carcinoma operations	Ν	Ν
2014	Gao et al. [23]	42 health records of stroke	Body structures and clinical description	Ν	Υ
2015	Li et al. [24]	700 initial diagnosis records, congestive heart failure data of 253 cases.	TCM herbs and symptoms	Ν	Y
2015	Xu et al. [25]	24,817 anonymized Chinese EMRs	Symptoms, clinical tests, diseases, drugs, body parts, and procedure categories	Ν	Y
2016	Zhang et al. [26]	2000 notes (1000 admission notes and 1000 discharge summaries)	Diseases and syndromes, symptoms and signs, treatments and drugs, and laboratory tests	Ν	Ν
2016	Wan et al. [27]	More than 100,000 TCM article abstracts	Herbs, syndromes, diseases, and formulas	Ν	Y
2016	Liu et al. [13]	1778 clinical notes of 281 hospitalized patients	Temporal expression and normalization in Chinese clinical notes (type, value, and modifier)	Ν	Ν
2017	Ruan et al. [28]	1000 EMRs	Symptoms, departments, diseases, medicines, and examinations	Ν	Y
2017	He et al. [10]	500 discharge summaries and 492 progress notes	Diseases, symptoms, and treatments	Ν	Ν
2018	Zhang et al. [29]	400 documents	Symptoms, tests, diagnoses, treatments, and body parts	Ν	Ν
2018	Miao et al. [30]	540 reports	Breast Imaging Reporting and Data System	Ν	Ν
2018	Bao et al. [31]	600 documents	History of present illnesses, personal history, and family history	Ν	Ν
2019	Wang et al. [32]	1596 annotated instances (10,024 sentences)	Diseases, symptoms, exams, treatments, and body parts	Ν	Ν
2019	Gao et al. [11]	255 authentic admission records	Medical discovery, body parts, temporal words, diseases, medications, treatments, inspections, laboratory tests, and measurements	Ν	Ν
2019	Cai et al. [12]	1000 admission records	Anatomical parts, symptom descriptions, independent symptoms, drugs, and operations	Ν	Ν
2019	Xiong et al. [33]	1000 admission notes and 800 discharge summaries	Body parts, diseases, symptoms, tests, and treatments	Y	Ν

Table 1 Studies on the construction of Chinese clinical text corpora in the last five years

operation notes. In this study, the guidelines are not mentioned and the annotation process is briefly described. Miao et al. [30] annotated Breast Imaging Reporting and Data System categories manually in a preliminary study on information extraction from Chinese breast ultrasound reports. These two studies [21, 29] are good examples of information extraction for specific information. Liu et al. [13] annotated temporal expressions in clinical notes and built guidelines that refer to the temporal expression annotation guidelines of TimeML for English newswire text and the 2012 i2b2 NLP challenge for English clinical text. Furthermore, in 2019, Gao et al. [11] described a more detailed method of constructing a corpus of nine entity types based on resident admit notes. The guideline was also developed using the i2b2 annotation guidelines, but they added the "body part" and "temporal word" entities in their annotation work, and the "inspection" and "laboratory test" entities are distinguished. An iterative annotation method was employed to form the manual annotation scheme. Furthermore, He et al. [10] used an annotation method for English clinical text to build a syntactic corpus about entity diseases, symptoms, and treatments. They created the draft guideline first, then trained the annotators and updated the guideline. The inter-annotator agreement (IAA) was then calculated to measure the quality of annotator training, and they constructed the corpus. The method used in this study is a good demonstration of the construction of a Chinese clinical corpus; however, similar to previous studies, it adopts coarse-grained tagging patterns. Encouragingly, in 2019, Xiong et al. [33] manually annotated a corpus with Chinese word segmentation and part-of-speech tags for Chinese clinical text at a fine granularity. This work is an excellent reference, but it does not elaborate on the methods and steps used in the annotation. In summary, there has been some excellent initial progress toward the construction of Chinese clinical record corpora. However, there is still no standardized methodology for Chinese clinical text.

TCM corpus construction

In contrast to the progress in the corpora of Western medicine in Chinese medical records, the progress on corpora of TCM clinical notes is still in its infancy. Fang et al. [34] annotated a large biomedical literature corpus obtained from PubMed and developed an open database, TCMGeneDIT, to provide information about TCM, genes, diseases, TCM effects, and TCM ingredients. However, this research approach cannot be used for clinical records. With respect to clinical records, Wang et al. [21] constructed an annotated corpus for the symptoms of the chief complaint in TCMfree text. It is an empirical study, but the number of text types and entity categories in the corpus was relatively small, and the authors did not list detailed methods about the development of their guidelines and annotation. Ruan et al. [28] focused on symptoms and symptom-related entity extraction. Symptoms were divided into TCM symptoms and Western symptoms, and medicine was divided into TCM medicine and Western medicine. The dataset was divided into two parts; two experts annotated the symptom entities in the EMRs to train and test a conditional random field (CRF) model. Li et al. [24] built a dataset of herbs and symptom records and annotated the relationships between them. This study is useful for the extraction of relations from TCM health records. Fig. 1 presents an overview of the concepts found in TCM clinical notes, e.g., meridians and collaterals, viscera, acupoints, the etiology of TCM, syndrome elements, and diagnosis methods. These concepts were not all addressed in previous studies.

These studies demonstrate that the research on TCM clinical text has some defects: 1) there are no large corpora available in the TCM domain; 2) only a small part of the overall TCM concepts have been annotated systematically, while other types of entities have been ignored; 3) the existing methods of TCM corpus construction are too coarse grained; and 4) most of the previous studies do not describe how data selection, guideline drafting, and annotation were implemented. Hence, a practical and effective method is

needed to develop a standard annotation scheme and build a comprehensive entity corpus of TCM records.

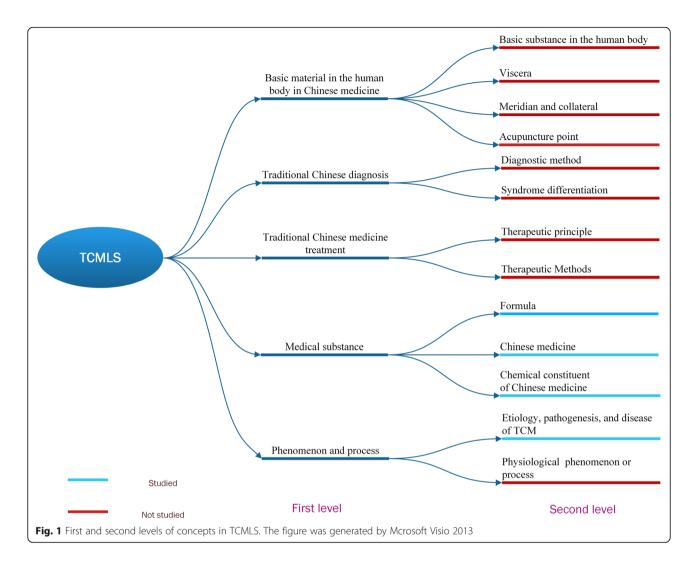
Methods

Dataset

The dataset contains 10,197 records, which are fragments extracted from a modern Chinese TCM case records database. These records are transcripts of raw TCM clinical records collected by TCM doctors during their routine diagnosis and treatment work. Our dataset does not contain basic information about patients, such as name, age, or gender. The reason for this is two-fold:

- 1) The transcripts of TCM case records are an important resource for studying TCM. A complete case record of TCM contains abundant TCM knowledge, such as the main complaint, syndrome differentiation, diagnosis, treatment or prescription, medicines, and doses. Therefore, it is an important resource of medical information for the study of unstructured documents, and is the best type of document for obtaining the analysis and clinical experience of well-known TCM experts [35-37]. In contrast to resident admit notes, the TCM case records are more refined, logical, and enlightening [38]. One example is the text "咳嗽,黄稠痰,痰不易 吐出,咽喉疼痛,咳引两太阳穴痛,怕冷,无汗,口气秽 臭,苔黄腻,舌略红,脉不浮" (cough, the yellow thick phlegm is not easy to spit out, throat pain, traction pain in the position of EX-HN5 when coughing, fear of the cold, no sweat, fetid breath, yellow and greasy coating, slightly red tongue, pulse is not floating), in which the key symptoms for the TCM diagnosis have been listed. These were obtained by the four basic diagnosis procedures (inspection, listening and smelling, inquiry, and palpation) [39].
- 2) The extraction of knowledge hidden in a large number of TCM clinical texts and distillation of this knowledge into a concise form is clinically significant. A good example is the discovery of artemisinin, which was spotted in TCM records. The use of artemisinin is a medical advance that has saved millions of lives globally [40]. More recently, many studies have increasingly found that the diagnostic methods of TCM can help the diagnosis of disease in modern medicine. For example, it was found that tongue features can be used to predict early-stage breast cancer [41, 42]. Moreover, a geographical tongue¹ is associated with the severity of diseases such as psoriasis [43]. With

¹In TCM, a geographical tongue is a tongue with an irregular shedding of the coating and a distinct demarcation between the shed and unshed areas so that it looks similar to a map.



regard to pulse diagnosis, Wang et al. [44] found that there is a significant difference between the pulse signals of healthy volunteers and patients with fatty liver disease and cirrhosis. In TCM a "string-like" pulse² in the left hand is closely related with liver disease [45].

For these reasons, we employed parts of TCM transcript data to design a feasible and reusable method for establishing a fine-grained entity corpus of TCM clinical records. We note that because personal patient information is not included in the dataset, the study requires no ethics committee approval.

Entity selection

The method used to select entities is rarely mentioned in previous studies. In our work, we combine sample

annotation with repeated discussions. First, we analyzed the characteristics of our dataset. Then, 100 randomly selected records were given to each annotator to establish the entity labels and annotate the records. After this step, 26, 10, and 46 concepts were marked by each of the three annotators. The three annotators discussed the inconsistent labels to reach a consensus about which entity types should be included in our study. The annotators' understanding of four entity categories ("body parts," "tongue diagnosis,"³ "pulse diagnosis,"⁴ and "direction and position") was more consistent than their understanding of the others. To improve the

 $^{^2\}mathrm{A}$ "string-like pulse" is a straight, long, and taut pulse, like a musical string to the touch.

³Tongue diagnosis is an inspection of the size, shape, color, and moisture of the tongue proper and its coating. It is very helpful for TCM doctors in disease diagnosis. For example, a yellow coating is always a manifestation of inner heat.

⁴Pulse diagnosis is an examination of the pulse for making a diagnosis. TCM doctors examine the pulsation of blood vessels by feeling with the fingertips. This examination involves the pulse position, pulse shape, pulse rate, and other features. A certain type of pulse indicates a particular disease

work efficiency and quality, we chose these four entity categories rather than all the categories of TCM entities that occur in the dataset. There are some important concepts not involved in our study, for example, "symptoms," "temporal words," and "herbal medicine," that we plan to address in future research.

The four categories in our experiment, which consist of 13 entities, are highly important to pathogenesis analysis, syndrome differentiation, diagnosis, and treatment. For example, in the phrase "疏肝利胆" (dispersing stagnated liver qi for promoting bile flow), "肝" (the liver, a "Zang organ" entity) and "胆"(the gallbladder, a "Fu organ" entity) reflect the key Zang-Fu organs⁵ in the treatment procedure. In the Chinese word "肩髃痛" (pain at LI15), "肩 髃"(LI15, an "acupoint" entity) indicates that the pathogenesis is an abnormality of the meridian qi of the large intestine meridian (LI). Moreover, as an *ashi* acupoint,⁶ "肩髃" (LI15) has a good curative effect for shoulder pain. Moreover, pulse diagnosis and tongue diagnosis are indispensable in TCM. For instance, when a particular pulse appears at the wrong place or in the wrong season, a serious disequilibrium of the system is indicated [46]. Furthermore, the tongue body mainly reflects a deficiency or excess of qi and blood in the Zang-Fu organs, whereas a change in the tongue coating is mainly used to judge the depth and severity of pathogenic qi [47]. For example, in the transcript "失眠,口苦,思饮,咯痰略黄,大便偏干,鼻息 热,眼干,苔黄干,脉细弱" (insomnia, bitter taste, fond of drink, slightly yellow sputum, dry stool, hot breath, dryness of eyes, yellow and dry coating, thready and weak pulse), the "yellow and dry coating" reflects the internal disturbance of pathogenic heat, and the "thready and weak pulse" indicates the deficiency of healthy qi. Furthermore, position and direction have significant clinical diagnostic value. For example, according to TCM theory, different positions of the tongue correspond to five different Zang organs: the top of the tongue corresponds to the heart, so "舌尖红" (red tip of the tongue) is probably a manifestation of heart fire.

Entity definition

In this study, we summarized four data categories, and 13 entity types are derived from these four categories.

Referring to the concept definitions of TCM in WHO's international standard terminologies on traditional medicine in the Western Pacific region [48] and a text book on the diagnostics of TCM [47], the definitions of 13 entities are listed in Table 2. More details and examples are shown in the guidelines in Additional file 1.

Annotation tools

To make the fine-grained marking process easier and more efficient, we developed an entity annotation tool. As shown in Fig. 2, the Chinese characters were labeled with predefined tags with a specific color. By specifying the color of the label, we can distinguish the content of continuous annotations and make inconsistencies more visible. This will facilitate the modification of the annotations and the recording of the problems. With this annotation tool, annotators are able to add and remove labels in the labels column, remove incorrect annotations and re-annotate them in the function column, and annotate entities in the annotation column. The location information of the selected content is displayed in the position column.

Fine-grained annotation

Fine-grained annotation further divides the coarsegrained entities into finer subcategories until no further divisions can be made, and the Chinese words are then further divided into the smallest semantic units. Consequently, most of the words are shorter than two Chinese characters. In this way, more context information can be captured. Therefore, a fine-grained annotated corpus will better support the automatic processing and analysis of EMRs in NER. For instance, Roberts et al. [49] determined that high-quality fine-grained natural language annotations substantially affect a system's ability to recognize heart disease risk factors. However, most of the studies on Chinese clinical entity tagging in recent years employ a coarser-grained annotation, for example, "右下肢" (the right lower limb) was annotated as a "body part." In contrast, in our fine-grained annotation guidelines, as shown in Fig. 3, "肢" (a limb) should be annotated as an "ordinary body part," and "右" (right) and "下" (lower) should be separately annotated as "direction and position."

Annotation method

Using previous research methods as references, we designed a replicable method to develop a fine-grained annotation guideline and construct a fine-grained entity corpus. The approach consisted of the following four steps (Fig. 4).

1) Determination of the entities to be marked (as described in detail in Section 3.2).

⁵In TCM, Zang-Fu organs are functional concepts, which are more than just anatomical concepts. For instance, in Western medicine, "心" (heart) refers to the anatomical heart, which has the function of pumping blood, whereas in TCM, "心" (heart) refers to a Zang organ with the functions of dominating blood circulation and vessels, controlling mental and emotional activities, and sharing a paired relationship with the small intestine.

⁶In TCM, an ashi point, also known as an "ouch" point, is an acupuncture point with no specific name or definite location, the site of which is determined by tenderness or other pathological responses. Generally, a point with obvious tenderness is considered to be an ashi point.

Entity type	Definition	Examples (entities are in bold font)
Ordinary body part	This entity enables us to locate the exact positions of symptoms, medical tests, or disease.	眼痒 (itchiness in the eyes)
Tongue body	This is the musculature and vascular tissue of the tongue, also the tongue substance. It is annotated only when followed by a specific description of the tongue's physical manifestation.	舌红, 苔黄, 脉滑 (red tongue, yellow coating, slippery pulse)
Tongue coating	A layer of moss-like material covering the tongue, also called tongue fur. It is annotated only when followed by the description of tongue coating manifestation.	舌红, 苔黄, 脉滑 (red tongue, yellow coating, slippery pulse)
Pulse	A radial artery of the wrist, which includes three sections: <i>cun, guan</i> , and <i>chi</i> . The pulse entity is annotated only when it is followed by a description of the pulse condition.	舌红, 苔黄, 脉滑 (red tongue, yellow coating, slippery pulse)
Acupoint	A point where a needle is inserted and manipulated in acupuncture therapy.	肩髃痛 (pain in LI15)
Meridian and collateral	A system of conduits through which qi and blood circulate, connecting the bowels, viscera, extremities, superficial organs, and tissues, and making the body an organic whole. These are the same as channels and networks and are also called meridians or channels.	左大腿阳明经固定痛 (fixed pain in the stomach channel of the foot- <i>yangming</i> of the left leg)
Zang organ	An internal organ in which the essence and qi are formed and stored. These organs include heart, liver, spleen, lungs, and kidneys, and are also called the five viscera.	一直服调脾化湿药 (always take the medicine for regulating the spleen and removing dampness)
Fu organ	An internal organ in which food is received, transported, and digested, including the gallbladder, stomach, large intestine, small intestine, urinary bladder, and triple energizers. ⁹ They are also called the six bowels.	
Both the tongue body and tongue coating	Words referring to the tongue body and tongue coating.	舌可 (normal tongue)
Tongue body manifestation	Specific description of the tongue body manifestation, including tongue color, shape, and sublingual vein.	舌红, 苔黄, 脉滑 (red tongue, yellow coating, slippery pulse)
Tongue coating manifestation	Specific tongue coating manifestation, including color, thickness, and texture.	舌红, 苔黄, 脉滑 (red tongue, yellow coating, slippery pulse)
Pulse condition	Specific description of arterial pulsation in TCM when the pulse is felt during examination.	舌红, 苔黄, 脉滑 (red tongue, yellow coating, slippery pulse)
Direction and position	Description of the direction and position, which enables us to know the specific location of the body part.	左膝关节疼痛 (pain in the left knee joint)

Table 2 Definition and examples of the 13 entities used in this study

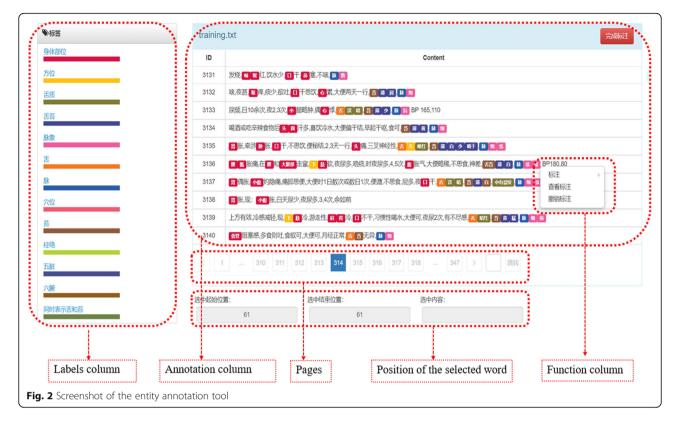
⁹In TCM, the Fu organ, or "triple energizers," is a collective term for the three portions of the body cavity through which the visceral qi is transformed. This organ is also widely known as the "triple burners." It contains the upper energizer, middle energizer, and lower energizer. It is also called the "solitary hollow organ," because there is no paired relationship between the viscera and the "triple energizers"

- 2) Guideline drafting: After referring to some existing well-developed guidelines [26, 50, 51], a team of three annotators randomly selected 300 records (100 each) from the dataset and independently annotated the samples. At the same time, they summarized the characteristics of the included entities and continually discussed them. Finally, a fine-grained annotation guideline was drafted in which examples of different cases were included for easier understanding.
- 3) Guideline updating and consistency assessment: In each round, 100 unannotated records were randomly selected from the dataset. The guideline was constantly updated until the IAA met the standard of satisfaction ($\kappa > 0.9$) which meant the labels of the three annotators were highly consistent. Otherwise, the iterative fine-grained

annotations on the sample records were continued. During this step, we added more examples and supplemented the draft guidelines with detailed explanations. A more comprehensive set of fine-grained annotation guidelines was hence developed (see Additional file 1).

4) Corpus construction: Using the guidelines developed in steps 2 and 3, three annotators performed the annotation work independently. The dataset was divided into three parts, and the three annotators marked different parts separately to reduce the time required and improve annotation efficiency. During this period, we kept the annotation work as independent as possible, and the following principles were strictly followed: i) Although there are practical standards for medical record writing, sometimes errors exist in these



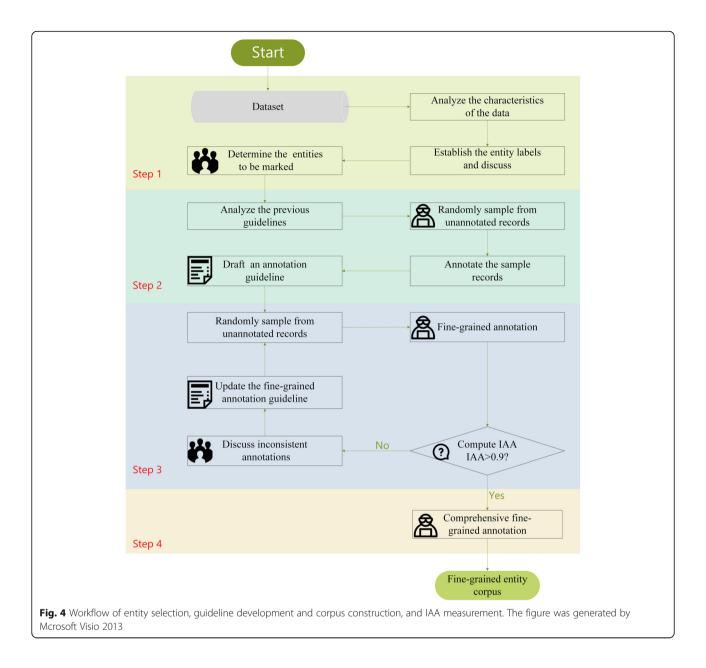


texts. Incorrectly written characters were not annotated in any situation. For example, in the word "脚指" (foot finger), "指" (finger) is miswritten and should be "趾" (toes). Hence, "指" (finger) was not annotated. ii) Punctuation should not be included in the annotation as much as possible. This is to minimize the interference of punctuation on the annotated entities. iii) Entity annotation can be nested but not overlapped. For example, "指掌连 接处" (the body part where the fingers and palms are connected) should be annotated as an "ordinary body part" but "指" (finger) and "掌" (palm) should also be annotated as "ordinary body parts" individually. iv) For some complex or ambiguous situations, the annotators discussed how to unify the decisions. For example, there was some

controversy as to whether "心" (heart) in the word "心悸" (palpitation) should be annotated as an "ordinary body part" or a "Zang organ." Here, "心 悸" (palpitation) is a subjective sensation of the rapid and forceful beating of the heart. It seems logical to annotate "心" (heart) as both an "ordinary body part" or a "Zang organ." After discussions, and considering that "心悸" has been a symptom name in TCM for more than a thousand years, the annotators formed a consistent view; that is, "心" (heart) in such situations should to be consistently annotated as a "Zang organ."

In addition, during the comprehensive fine-grained annotation process, some measures were taken to ensure the quality: 1) Annotators were required to record uncertain





annotations, and they discussed them regularly until all the ambiguities were resolved. 2) Three annotators with similar TCM backgrounds (with doctor qualifications in TCM and in the same research area) improved the marking accuracy and reduced the occurrence of uncertain cases. 3) Duplicate documents were assigned to three groups in step 4 for an IAA evaluation in order to ensure the quality of the annotated data.

Key and difficult points in the entity annotation task

Our study is the first to use fine-grained annotation methods in the TCM clinical records. Entities such as "acupoints," "Zang-Fu organs," "tongue manifestations," and "pulse conditions" have not been annotated in previous studies. Consequently, the annotation work is challenging. The key points and difficulties are as follows.

Clinical narratives are often written in a medical sublanguage with semantic categorization of words, domain specific terminology, incomplete phrases, and omission of information [52]. TCM case records are written by practicing doctors, and their brief forms appear very similar to ancient Chinese texts. Moreover, they can only be understood by a professional doctor with a background in TCM. For example, in the transcripts "痛点, 左右耳门" (pain point, at left and right TE21), "耳门" (TE21) is an acupoint other than ordinary body part. In another example, "颈项" (neck), "颈" (front of the neck), and "项" (back of the neck) are entities of ordinary body parts. Fine-grained annotation is the most important and difficult part of our work. One major difference between Chinese and English text is that words in Chinese are formed by continuous Chinese characters without any spaces, and the boundary between fine-grained entities is not clear (as shown in Fig. 3); as a result, fine-grained annotation on TCM clinical notes is time-consuming and annotators must have an in-depth understanding of the document.

IAA

The calculation of IAA (often known outside of corpus linguistics as the inter-rater agreement) is motivated by the need to address the problem of subjectivity in judgments about things that are not observable with the senses [53]. In our study, we choose Cohen's kappa to measure the consistency of the three annotators' work. Cohen's kappa is a coefficient of internal consistency and is a widely used index for assessing IAA. It is appropriate for nominal and ordinal data when there are two or more raters per subject and is calculated as follows [54, 55].

$$\kappa = \frac{P_0 + P_e}{1 - P_e}$$

Here, P_0 is the observed agreement between two annotators, and P_e is the probability of agreement between the annotators if each annotator were to randomly pick a category for each annotation. It is computed from a contingency matrix representing agreements and disagreements. The annotation is considered to be sufficiently consistent when all three κ values are greater than 0.9.

Results and discussions

Annotation consistency

We added duplicates (600 records) to each annotator's tagging task to calculate the IAA. The result shows that the IAA value during corpus construction remained at a relatively high level (0.93, 0.94, and 0.94; Fig. 5). The IAA evaluation shows that this fine-grained entity corpus is of good quality.

As shown in Fig. 5, our marking task was repetitive and time-consuming work, in which the whole marking process took five rounds to complete. In the fourth round, the IAA values exceeded 0.9, indicating that the three annotators had a high degree of consistency in the understanding of labels and TCM records, and they had ability to accomplish these annotation tasks with satisfactory consistency. As shown in Fig. 5, the IAA values in each annotation round are higher than those of the previous round, showing that our method of iterative annotations and discussions is effective.

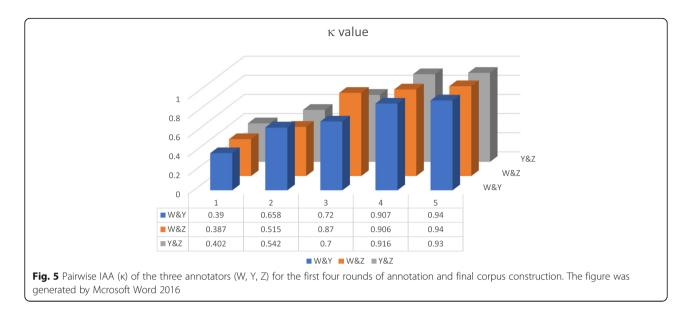
Data analysis of annotations

The fine-grained annotated corpus has 1104 entities and 67,799 tokens in total. An analysis of the corpus reveals some interesting points, especially in terms of the language expressions used in clinical TCM. The data analysis is helpful for identifying the rules of TCM clinical expressions and leads to questions that will contribute to future research about the corpus construction of TCM clinical records.

Distribution and analysis of entities and tokens

The distribution of entities and tokens are shown in the Table 3. The proportion of the entities of "ordinary body part," "tongue body," "tongue coating," "tongue body manifestation," "tongue coating manifestation," "pulse," "pulse condition," and "direction and position" are much higher than those of other entities. In the "body part" category, the entity "ordinary body part" (21,093) occurs the most, followed by the entities "pulse" (6148), "tongue coating" (4978), and "tongue body" (3789). Among the "ordinary body part" entities, we noticed that many annotated entities are concepts from Western medicine. For instance, "毛细血管" (capillary vessel) and "椎间盘" (intervertebral disk) are body part concepts in Western medical anatomy. Clearly, the modern case records of TCM contain both TCM and Western medicine knowledge. In addition, entities related to "tongue body manifestation" (4088), "tongue coating manifestation" (10, 911), and "pulse condition" (9573) are relatively common. After reading the original text, we observed that almost every TCM case record documents the pulse or tongue diagnosis information. It can be seen that tongue diagnosis and pulse diagnosis are one of the most common diagnostic methods in TCM, and the "tongue coating manifestation" (10,911) has high diagnostic value in practice.

As for the distribution of tokens, examples of the top-10 entities in each entity type are shown in Table 4. Combined with the original text, we analyzed the distribution of tag content and revealed that the expressions of many concepts of TCM are not uniform, and there are many entities that are similar in semantics but different in name, e.g., "腹" and "腹部" both mean abdomen, "足阳明经" and "胃经" both refer to the stomach meridian, "内" and "内侧" both mean "inside," and "中心" and "中间" both refer to the center position. Such synonyms with different expressions on the one hand reduce the reliability of statistical analysis results of the corpus, but on the other hand, are expressions found in real and raw Chinese language data, and identifying them will increase the adaptability of machine learning models. The normalization of these entities will be a part of future research work.



Top-10 syndromes and their relationships with the entities of pulse and tongue body (coating) manifestations

The top-10 syndromes in our preprocessed database are listed in Figs. 6 and 7. As an important part of TCM diagnosis, syndrome differentiation, which is a comprehensive analysis of symptoms and signs, has implications for determining the cause, nature, and location of the illness and the patient's physical condition [48]. Solid lines are used to connect entities that are likely to be to syndromes according to the textbook *Diagnostics of Traditional Chinese*

Medicine [47]. Figure 6 shows that there are many-to-one and one-to-many relationships between syndromes and pulse conditions. For example, a string-like pulse is probably caused by qi stagnation and liver depression, and the blood deficiency manifests as a thready or faint pulse. In Fig. 7, the blood stasis syndrome appears as multiple clinical tongue body manifestations (dark, dark and red, or red and dark), blood deficiency manifests as a pale tongue, and the yellow coating may be the result of inner heat or dampness heat. As can be seen, common pulse or tongue

Entity classification	Entity type	Total entity count	Total annotation count	Percentage of the corresponding type (entity/ annotation)
Body part	Ordinary body part	462	21,093	75.3%/56.3%
	Pulse	22	6148	3.6%/16.4%
	Tongue coating	10	4978	1.6%/13.3%
	Tongue body	7	3789	1.1%/10.1%
	Acupoint	87	469	14.2%/1.3%
	Zang organ	5	139	0.8%/0.4%
	Meridian and collateral	16	34	0.98%/0.1%
	Fu organ	2	3	0.3%/0.008%
	Both tongue body and coating	2	793	0.3%/2.1%
	Total	613	37,446	100%/100%
Tongue manifestation	Tongue coating manifestation	102	10,911	38.9%/72.7%
	Tongue body manifestation	160	4088	61.1%/27.2%
	Total	262	14,999	100%/100%
Pulse condition	Pulse condition	90	9573	100%/100%
Direction and position	Direction and position	139	5781	100%/100%
Total count	13	1104	67,799	

 Table 3 Numbers of entities and annotations

Page	12	of	17
------	----	----	----

Entity class	Total count	Entity examples (top 10) and number of occurrences
Ordinary body part	21,091	口 (mouth; 2252), 头 (head; 1853), 腹 (abdomen; 1689), 胃 (stomach; 1267), 喉 (larynx; 962), 腰 (waist; 893), 肢 (limbs; 686), 背 (back; 585), 身 (body; 583), 手 (hand; 578)
Pulse	6148	脉 (pulse; 6091), 尺脉 (chi pulse; 11), 肾脉 (kidney pulse; 10), 关 (guan; 6), 寸 (cun; 6), 尺 (chi; 4), 关脉 (guan pulse; 4), 肝 (liver; 2), 沉取 (taking deeply; 1), 脉沉取 (taking the deep pulse; 1)
Tongue coating	4978	苔 (coating; 4765), 舌苔 (tongue coating; 188), 舌 (tongue; 16)
Tongue body	3789	舌 (tongue; 3695), 舌质 (tongue body; 87), 苔 (tongue coating; 3), 舌苔 (tongue coating; 1), 舌头 (tongue; 1), 质 (tongue body; 1)
Acupoints	469	风池 (GB20; 66), 太阳穴 (EX-HN5; 51), 肩井 (GB21; 40), 大椎 (DU14; 30), 环跳 (GB30; 27), 肩髃 (LI15; 14), 少海 (HT3; 12), 委中 (BL40; 11), 承扶 (BL36; 11), 天宗 (SI11; 10)
Zang organ	139	心 (heart; 125), 肺 (lung; 5), 肾 (kidney; 4), 脾 (spleen; 3)
Meridians and collaterals	34	膀胱经 (bladder meridian, BL; 8), 胃经 (stomach meridian, ST; 6), 大肠经 (large intestine meridian, Ll; 4), 肝经 (liver meridian, Ll; 2), 足太阳 (bladder meridian, BL; 2), 心经 (heart meridian, HT; 1), 肺经 (lung meridian, LU; 1), 手阳明经 (large intestine meridian, Ll; 1), 足少阳 (gallbladder meridian, GB; 1), 小肠经 (small intestine meridian, SI; 1)
Fu organ	3	胆 (gallbladder; 2), 胃 (stomach; 1)
Both tongue body and coating	793	舌 (tongue; 793)
Tongue coating manifestation	10,911	薄 (thin; 3612), 黄 (yellow; 1907), 膩 (slimy; 1725), 干 (dry; 791), 白 (738; white), 略黄 (slightly yellow; 570), 少 (less; 365), 厚 (thick; 254), 润 (moist; 233), 滑 (slippery; 150)
Tongue body manifestation	4088	红 (red; 893), 淡 (pale; 564), 略红 (slightly red; 467), 暗 (dark; 216), 略暗 (slightly dark; 216), 红暗 (red and dark; 195), 齿印 (teeth-marked; 144), 暗红 (dark and red; 127), 淡暗 (pale and dark; 126), 略淡 (slightly pale; 122)
Pulse condition	9573	细 (thready; 3493), 弦 (string-like; 1364), 弱 (faint; 841), 沉 (sunken; 651), 滑 (slippery; 616), 数 (534; rapid), 软 (soft; 473), 平 (normal; 420), 略弦 (slightly string-like; 180), 略数 (slightly rapid; 123)
Direction and position	5781	左 (left; 1262), 右 (right; 1110), 下 (lower; 736), 上 (upper; 282), 心 (center; 273), 中 (middle; 199), 尖 (tip; 193), 前 (front; 141), 外 (outside; 136), 外侧 (outward; 128)

 Table 4 Examples of the top-10 entities for each entity class

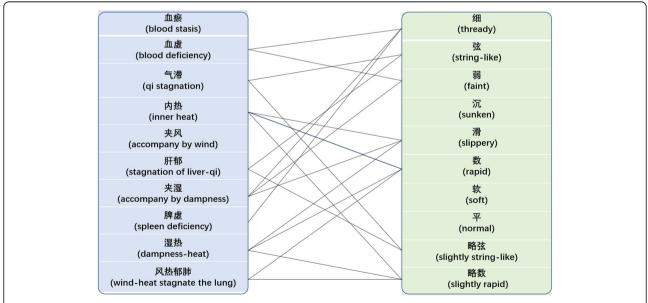
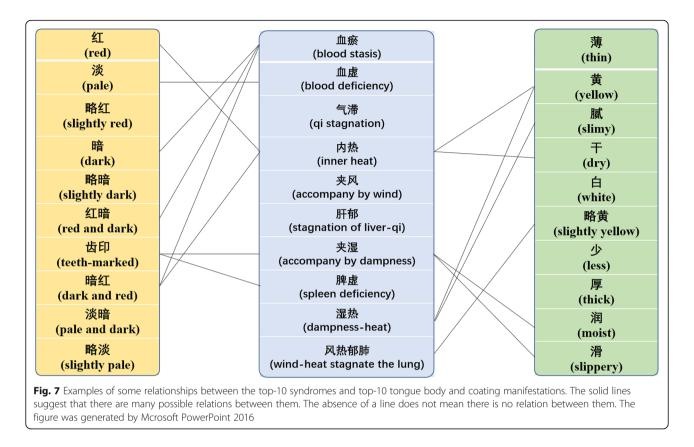


Fig. 6 Examples of some relationships between the top-10 syndromes and top-10 pulse conditions. The solid lines suggest that there are many possible relations between syndromes and pulse conditions. The absence of a line does not mean there is no relation between them. The figure was generated by Mcrosoft PowerPoint 2016



body (coating) manifestations show a close relationship with common blood deficiency syndromes.⁷ For instance, in the text "时感休倦,舌淡,苔薄黄,左脉弱" (feels tired from time to time, pale tongue body, thin and yellow coating, faint pulse in left hand), and "经期延后,经量少,畏寒, 疲倦,思睡,舌偏淡,苔薄润,脉细" (delayed menorrhea, fear of cold, fatigue, drowsy, pale tongue body, thin and moist coating, thready pulse), after comprehensively analyzing the clinical manifestations, both syndromes of these two cases are likely to be a blood deficiency. Here, the pale tongue body and faint and thready pulse are two important indications of blood deficiency syndrome. More examples of context regarding the top-10 syndromes are listed in Additional file 2.

There are also some exceptions. For example, blood stasis is the most frequent syndrome in our dataset. In TCM basic theory, blood stasis syndrome is likely to manifest as a rough pulse, slow pulse, or tight pulse [47]. However, these three are not mentioned in the top-10 pulse conditions. To determine why, we looked up the original text and noticed that in the TCM clinical free text, patients with blood stasis syndrome may not appear

as having the above-mentioned pulse conditions. For instance, in the text "脑血管动脉瘤术后,神识不清,唇干,紫 暗,痰多稠黏,大便干燥,小便清,苔黄腻,舌暗红,脉缓"

(postoperative cerebral vascular aneurysm, clouded in mind, dry lips, dark purple, sticky sputum, dry stool, clear urination, yellow and greasy coating, dark red tongue, slow pulse), the syndrome of this case should be summarized as blood stasis⁸ accompanied by phlegmheat,⁹ and the postoperative cerebral vascular aneurysm and dark red tongue body reflect the stagnated blood inside the body. However, a moderate pulse is not a typical symptom of blood stasis syndrome.

It can be seen that the main content of the corpus mostly corresponds to the annotation results. Moreover, constructing a corpus helps us to obtain and analyze the content of a dataset. However, there are some cases that do not conform to this trend. This occurs because TCM is an experience-based clinical medicine, and its clinical cases are detailed and variable. Although tongue and pulse diagnoses have a certain diagnostic function, only

⁷In TCM, a blood deficiency syndrome is any pathological change characterized by a deficiency of blood that fails to nourish organs, tissues, and meridians/channels. A pale tongue indicates the blood deficiency.

⁸Blood stasis is a pathological product of blood stagnation and includes extravasated blood and sluggishly circulating blood or blood congested in a viscus, all of which may turn into pathogenic factors. These factors, blood stasis and stagnant blood, are marked by a dark red tongue with bruises and similar features.

⁹Phlegm-heat is a combination of phlegm and internal heat as an entity that causes disease.

Page 14 of 17

a comprehensive analysis by the four examination methods can help a practitioner to diagnose and treat a patient accurately.

Examples of special entities and analysis

In our fine-grained entity corpus, there are some special annotations that need to be explained. In most cases, the general rule is that there is a modification in the direction and location words when they occur in front of a body part, such as "右下肢" (right lower limb) or "左膝关节" (left knee joint). However, there are still some particular expressions in TCM, for example, "少腹" (lower abdomen) and "小腹" (lower abdomen), which are two of the "ordinary body part" entities in TCM. In our annotation guidelines, "少" and "小" should not be annotated as "direction and position" separately. To preserve the particular expressions of TCM, entities similar to the above two cases are not split.

There are some entities with combinable attributes in TCM. For example, the record "背心怕冷" (the center of the back is sensitive to cold), "心" means the center position on the back rather than the heart viscera. In addition, the record "心虚胆怯" (timidity due to insufficiency of qi and deficiency of blood of the heart), "心" should be annotated as a Zang organ, moreover, the word"心肌" (cardiac muscle) is an anatomical concept of Western medicine, so the entity "心" (cardiac) should be annotated as a "original body part." In above three cases, the word "心" should be annotated as a different entity type in different contexts.

Furthermore, the case records of TCM have many abbreviations and polysemy, for example, in the transcript "左尺尤" (especially in the left chi), "尺" (chi) is a brief form of "尺脉" (chi pulse), and here the word "脉" (pulse) was omitted. In another example, the word "舌" might to be annotated as "tongue body" (e.g., "舌红" (red tongue)), "tongue coating" (e.g., "舌腻" (tongue coating is slimy)), and "both tongue body and tongue coating" (e.g., "舌可" (normal tongue)) change according to different contexts.

Some special entities are annotated as the "direction and position" entity type, such as the records "下两寸处" (two cun downward) and "外侧4寸处" (4 cun sideward). Here, "cun" is a common ancient unit of length (about 3.33 cm) especially used for locating acupoints or meridians. This is quite similar to ancient Chinese medical texts.

Hence, the annotation of TCM clinical records is complicated. It is quite different from the annotation work of Western medical records performed in previous studies, and abundant TCM knowledge is necessary for the annotators to analyze the meaning of the context.

Examples and analysis of entity types with lower entity counts or annotation counts

As shown in Table 3, entity classes that contain only a few entities in TCM clinical records consist of "pulse"

(3.6%), "tongue coating" (1.6%), "tongue body" (1.1%), "Zang organ" (0.8%), "Fu organ" (0.3%), "meridians and collaterals" (0.98%), and "both tongue body and coating" (0.3%). Entities that occur infrequently in the annotations include "acupoint" (1.3%), "Zang organ" (0.4%), "meridians and collaterals" (0.1%), "Fu organ" (0.008%), and "both tongue body and coating" (2.1%). These results can be attributed to following reasons.

First, it is easy to form inertial thinking when annotating the entity "body part," which results the entity "Fu organ" being rarely used as an annotation result. For example, "胃" (stomach) is annotated as "Fu organ" for twice but as "ordinary body part" 1267 times. The three annotators agreed that the entity "胃" (stomach) is more likely to express an anatomical part rather than a Fu organ. It is thus clear that TCM practitioners are highly influenced by Western medicine knowledge.

In addition, the dataset in our study consists of Chinese medicine physician case records instead of acupuncture case records. Thus, the entity "acupoint" (1.3%), and "meridians and collaterals" (0.1%) account for a very small proportion in our corpus. Table 5 lists the examples of top-10 annotated acupoints and corresponding meridians. Interestingly, from it we can see that acupoints are mostly used to describe symptoms, especially symptom of pain. We can reasonably infer that the different focus of knowledge and clinical habits of TCM physicians may also lead to this result.

Furthermore, from Table 3, we can see that there are not many entities related to "tongue body" (7), "tongue coating" (10), "pulse" (22), and "both tongue body and tongue coating" (2); however, they have large number of annotations (3789, 4978, 6148, 793). Hence, one can see that the expressions of "tongue body," "tongue coating," "pulse," and "both tongue body and tongue coating" are relatively consistent and frequently used in TCM clinical records.

Conclusions and future work

Corpus construction is a fundamental and indispensable task for the development of NLP techniques with the aim of discovering valuable knowledge in TCM. In this paper, we presented a method of building a fine-grained annotated entity corpus based on case records of TCM. This paper presented the detailed steps as well as the implementation, which involves data selection, draft guideline development, iterative annotations for guideline updating, consistency assessment, and corpus construction. High IAA values were achieved in our final annotation work, indicating that our approach is effective and the corpus is of high quality. The annotated data analysis revealed some interesting point and problems, indicating that the modern TCM has integrated a lot of knowledge of Western medicine; at the same time, the construction of the corpus of TCM records is still very

Meridians	Annotated acupoints and number of occurrences	Examples
Lung meridian (LU)	鱼际 (LU10; 3), 云门 (LU2; 3)	"右云门痛" (pain in right LU2)
Large intestine meridian (LI)	肩髃 (Ll15; 14), 曲池 (Ll11; 9), 合谷 (Ll4; 8), 臂臑 (Ll14; 7), 手三里 (Ll10; 5), 巨骨 (Ll16; 4), 肘髎 (Ll12) (1)	"左肩髃痛消失" (Left LI15 pain disappears)
Stomach meridian (ST)	解溪 (ST41; 5), 髀关 (ST31; 4), 气冲 (ST30; 2), 梁丘 (ST34; 2), 下关 (ST7; 2), 内庭 (ST44; 1), 足三里 (ST36; 1), 丰隆 (ST40; 1), 人迎 (ST9; 1)	"左膝, 解溪, 坐起时痛甚" (pain in ST41 in the left knee was aggravated when sitting up)
Spleen meridian (SP)	血海 (SP10; 1), 三阴交 (SP6; 1), 大横 (SP15; 1), 腹结 (SP14; 1)	"下肢麻痹, 左, 血海以下, 膝痛" (paralysis of left lower extremities, below the SP10, gonyalgia)
Heart meridian (HT)	少海 (HT3; 12)	"左锁骨头痛, 右少海痛" (pain in left collarbone and right HT3)
Small intestine meridian (SI)	天宗 (SI11; 10), 秉风 (SI12; 5), 曲垣 (SI13; 2), 肩贞 (SI9; 1), 秉风穴 (SI12; 1), 天 容 (SI17; 1)	"右天宗痛, 右前臂蚁行感" (right Sl11 ache, a sense of ant movements in the right forearm)
Bladder meridian (BL)	委中 (BL40; 11), 承扶 (BL36; 11), 白环俞 (BL30; 10), 大肠俞 (BL; 9), 承山 (BL57; 7), 秩边 (BL54; 3), 昆仑 (BL60; 2), 通天 (BL7; 2), 申脉 (BL62; 1),	"右委中及承山旁痛, 静脉阻塞" (ache in right BL40 and BL57 aside, vein occlusion)
Kidney meridian (KI)	涌泉 (Kl1; 2), 太溪 (Kl3; 2), 然谷 (Kl2; 1)	"脚底热感, 涌泉" (a hot sensation in the sole of the foot, KI1)
Pericardium meridian (PC)	大陵 (PC7; 1)	"痛点, 左阳池, 左少海, 右大陵" (ache point, in left SJ4, HT3 and right PC7)
Triple energizer meridian (TE)	阳池 (TE4; 8), 耳门 (TE21; 2), 肩髎(TE14; 2)	手关节痛, 阳池处, 怕冷 (hand joints ache, in the position of TE4, sensitive to cold)
Gallbladder Meridian (GB)	风池 (GB20; 66), 肩井 (GB21; 40), 环跳 (GB30; 27), 居髎 (GB29; 10), 阳陵泉 (GB34; 5), 侠溪 (GB40; 1), 维道 (GB28; 1)	"现痛点, 风池下面" (at present, the ache point is in the GB20 below)
Liver meridian (LR)	急脉 (LR12; 2), 太冲 (LR3; 2)	"便秘, 右急脉处痛" (constipation, pain in right LR12)
Extra point (EX)	太阳穴 (EX-HN5; 51), 太阳 (EX-HN5; 6), 外膝眼 (EX-LE5; 4), 夹脊 (EX-B2; 3), 膝 眼 (EX-B6; 2), 鹤顶 (EX-LE2; 1), 颈百劳 (EX-UX8; 1), 腰眼 (EX-B6; 1)	"头痛, 太阳穴" (headache, in the EX-HN5)
Governor vessel (GV)	大椎 (GV14; 30), 腰阳关 (GV3; 8), 长强 (GV1; 1), 风府 (GV16; 1), 前顶 (GV21; 1)	"项背强痛, 右大椎曲垣甚" (stiff pain in the nape and back, especially in the right GV14 and SI13)
Conception vessel (CV)	中脘 (CV12; 1), 曲骨 (CV2; 1)	"中脘肋胁痛, 吐白粘痰" (pain in the CV12 and costal region, spitting white and sticky phlegm)

Table 5 Examples of top-10 annotated acupoints in corresponding meridians

dependent on a professional knowledge of TCM. This work lays a solid foundation for future TCM corpus construction and NER research.

There are still some inevitable shortcomings in our work; for instance, the entity types were not comprehensive enough. Because of the limitations of time, we could not complete the annotation of all existing entities in our dataset. In future, we will annotate more entity types, such as symptoms and prescriptions, to enrich the guidelines and corpus using the methods introduced in this paper. More types of TCM clinical records from different sources will also be annotated to improve the applicability of the corpus. Furthermore, based on the corpus, we will develop algorithms to support NLP techniques. Finally, deep research of the polysemy, abbreviations, relationships among entities, and the normalization of entities are the next tasks in our future work.

Supplementary information

Supplementary information accompanies this paper at https://doi.org/10. 1186/s12911-020-1079-2.

Additional file 1. Annotation guideline.

Additional file 2. Information regarding the top 10 syndromes (examples of context).

Abbreviations

IAA: Inter-Annotator Agreement; TCM: Traditional Chinese Medicine; NER: Named Entity Recognition; EMR: Electronic Medical Record; MOH: Ministry of Health; NLP: Natural Language Processing; i2b2: Integrating Biology and the Bedside; LU: Lung meridian; LI: Large Intestine meridian; ST: Stomach meridian; SP: Spleen meridian; HT: Heart meridian; SI: Small Intestine meridian; BL: Bladder meridian; KI: Kidney meridian; CP: Pericardium meridian; TE: Triple Energizer meridian; GB: Gallbladder meridian; LR: Liver meridian; EX: Extra point; GV: Governor Vessel; CV: Conception Vessel

Acknowledgements

We would like to thank Pro.Jiang for providing the clinical records of TCM used in this paper. The authors are grateful to the editor's and the reviewers' comments that help us to improve the quality and merit of this paper.

Authors' contributions

WYQ and YY1 guided the whole research work; WYQ designed and WXF developed the annotation tool, and they calculated annotation consistency; YY1, ZTT, and YY2 were responsible for the annotation schema development and the whole annotation work. YY1 is corresponding to Ying Ye and YY2 to Yafei Yang. All authors read and approved the final manuscript.

Funding

Dr. Yaqiang Wang and Dr. Ying Ye guided this work. They and other authors were all supported by the National Natural Science Foundation of China (grant numbers 61801058, 61501063).

Availability of data and materials

The datasets used and analyzed during the current study are available from the corresponding author on reasonable request.

Ethics approval and consent to participate

Not applicable.

Consent for publication

Not applicable.

Competing interests

The authors declare that they have no competing interests.

Received: 8 January 2020 Accepted: 25 March 2020 Published online: 06 April 2020

References

- 1. Qiu J. Traditional medicine: a culture in the balance. Nature. 2007;448:126.
- Ministry of Health. Basic Specification for Eelectronic Medical Records (Trial). China's Health Qual Manage. 2010;17:22–3.
- Yao L, Chen X, Yang Z, Wang H, Wang Z. On construction of Chinese medicine ontology Concept's description architecture; 2008.
- Nadkarni P, Ohno-Machado L, Chapman W. Natural language processing: an introduction. J Am Med Inform Assn. 2011;18:544–51.
- Lei J, Tang B, Lu X, Gao K, Jiang M, Xu H. A comprehensive study of named entity recognition in Chinese clinical text. J Am Med Inform Assoc. 2014;21: 808–14.
- Olivier B. The unified medical language system (UMLS): integrating biomedical terminology. Nucleic Acids Res. 2004;32:267–70.
- Donnelly K. SNOMED-CT: the advanced terminology and coding system for eHealth. Stud Health Technol Inform. 2006;121:279.
- Vivian L, Craig K, Yannick D, Tim J, Chi G, Yifeng L, Adam M, David A, Michael W, Vanessa N. DrugBank 4.0: shedding new light on drug metabolism. Nucleic Acids Res. 2014;42:1091–7.
- Xu Y, Wang Y, Liu T, Liu J, Fan Y, Qian Y, Tsujii J, Chang E. Joint segmentation and named entity recognition using dual decomposition in Chinese discharge summaries. J Am Med Inform Assn. 2014;21:e84–92.
- He B, Dong B, Guan Y, Yang J, Jiang Z, Yu Q, Cheng J, Qu C. Building a comprehensive syntactic and semantic corpus of Chinese clinical texts. J Biomed Inform. 2017;69:203–17.
- Gao Y, Gu L, Wang Y, Wang Y, Yang F. Constructing a Chinese electronic medical record corpus for named entity recognition on resident admit notes. BMC Med Inform Decis Mak. 2019;19:56.
- Cai X, Dong S, Hu J. A deep learning model incorporating part of speech and self-matching attention for named entity recognition of Chinese electronic medical records. BMC Med Inform Decis Mak. 2019;19:65.
- Liu Z, Tang B, Wang X, Chen Q, Li H, Bu J, Jiang J, Deng Q, Zhu S. CMedTEX: a rule-based temporal expression extraction and normalization system for Chinese clinical notes. AMIA Annu Symp Proc. 2016;2016:818–26.
- Chapman WW, Nadkarni PM, Hirschman L, D'Avolio LW, Savova GK, Uzuner O. Overcoming barriers to NLP for clinical text: the role of shared tasks and the need for additional creative solutions. Am Med Inform Assoc. 2011;18: 540–3.
- Yang J, Yu Q, Guan Y, Jiang Z. An overview of research on electronic medical record oriented named entity recognition and entity relation extraction. Acta Automat Sin. 2014;40:1537–62.
- Wang Y, Yu Z, Jiang Y, Liu Y, Li C, Liu Y. A framework and its empirical study of automatic diagnosis of traditional Chinese medicine utilizing raw freetext clinical records. J Biomed Inform. 2012;45:210–23.
- Chapman W, Nadkarni P, Hirschman L, D'Avolio L, Savova G, Uzuner O. Overcoming barriers to NLP for clinical text: the role of shared tasks and the need for additional creative solutions. J Am Med Inform Assn. 2011;18:540–3.
- 18. Kim J, Ohta T, Tateisi Y, Tsujii J. GENIA corpus–semantically annotated corpus for bio-textmining. Bioinformatics. 2003;19 Suppl 1:i180.

- Dogğan RI, Lu Z. An Improved Corpus of Disease Mentions in Pubmed Citations[C]. Stroudsbury: Proceedings of the 2012 Workshop on Biomedical Natural Language Processing. 2012;91–9.
- Herrero-Zazo M, Segura-Bedmar I, Martínez P, Declerck T. The DDI corpus: an annotated corpus with pharmacological substances and drug–drug interactions. J Biomed Inform. 2013;46:914–20.
- Wang Y, Yu Z, Chen L, Chen Y, Liu Y, Hu X, Jiang Y. Supervised methods for symptom name recognition in free-text clinical records of traditional Chinese medicine: an empirical study. J Biomed Inform. 2014;47:91–104.
- Wang H, Zhang W, Zeng Q, Li Z, Feng K, Liu L. Extracting important information from Chinese operation notes with natural language processing methods. J Biomed Inform. 2014;48:130–6.
- 23. Cao C, Sun M, Wang S. Extracting terms from clinical records of traditional Chinese medicine. Front Med Prc. 2014;8:347–51.
- Li Y, Zhou X, Zhang R, Wang Y, Peng Y, Hu J, Xie Q, Xue Y, Xu L, Liu X, Liu B. Detection of herb-symptom associations from traditional chinese medicine clinical data. Evid Based Complement Alternat Med. 2015;2015:1–11.
- Xu D, Zhang M, Zhao T, Ge C, Gao W, Wei J, Zhu K. Data-driven information extraction from Chinese electronic medical records. PLoS One. 2015;10: e0136270.
- 26. Zhang S, Kang T, Zhang X, Wen D, Elhadad N, Lei J. Speculation detection for Chinese clinical notes: impacts of word segmentation and embedding models. J Biomed Inform. 2016;60:334–41.
- Wan H, Moens M, Luyten W, Zhou X, Mei Q, Liu L, Tang J. Extracting relations from traditional Chinese medicine literature via heterogeneous entity networks. J Am Med Inform Assn. 2016;23:356–65.
- Ruan T, Wang M, Sun J, Wang T, Zeng L, Yin Y, Gao J. An automatic approach for constructing a knowledge base of symptoms in Chinese. J Biomed Semant. 2017;8:33.
- Zhang Y, Wang X. Clinical named entity recognition from Chinese electronic health records via machine learning methods. JMIR Med Inf. 2018;6:e50.
- Miao S, Xu T, Wu Y, Xie H, Wang J, Jing S, Zhang Y, Zhang X, Yang Y, Zhang X, Shan T, Wang L, Xu H, Wang S, Liu Y. Extraction of BI-RADS findings from breast ultrasound reports in Chinese using deep learning approaches. JMIR Med Inf. 2018;119:17–21.
- Bao X, Huang W, Zhang K, Jin M, Li Y, Niu C. A customized method for information extraction from unstructured text data in the electronic medical records. Beijing Da Xue Xue Bao. 2018;50:256–63.
- Wang Q, Zhou Y, Ruan T, Gao D, Xia Y, He P. Incorporating dictionaries into deep neural networks for the Chinese clinical named entity recognition. J Biomed Inform. 2019;92:103–33.
- Xiong Y, Wang Z, Jiang D, Wang X, Chen Q, Xu H, Yan J, Tang B. A finegrained Chinese word segmentation and part-of-speech tagging corpus for clinical text. BMC Med Inform Decis. 2019;19:66.
- Fang Y, Huang H, Chen H, Juan H. TCMGeneDIT: a database for associated traditional Chinese medicine, gene and disease information using text mining. BMC Complem Altern M. 2008;8:58.
- Wang F, Li J. Studying the medical record of traditional Chinese medicine is the best way for school inheritors to acquire the academic experience of famous teachers. J Pediatrics Tradit Chinese Med. 2019;15:8–11.
- Li Z, He X, Wang S, Xu C. Strategic thought on clinical experience and academic thoughts of famous old Chinese medicine doctors. World Chin Med. 2012;7:1–4.
- Meng Q. On the value, characteristics and research methods of the traditional Chinese medicine. J Tradit Chin Med. 2006;21:568–70.
- Zhang X. Traditional Chinese medical record science. Bei Jing: China Press of Traditional Chinese Medicine; 1995.
- Gao Z, Dong J. From four TCM diagnostic methods used in combination to precision TCM syndrome-based treatment. China J Tradit Chinese Med Pharm. 2019;34:13–7.
- Miller L, Su X. Artemisinin: discovery from the Chinese herbal garden. Cell. 2011;146:855–8.
- Lo L, Cheng T, Chiang J, Damdinsuren N. Breast cancer index: a perspective on tongue diagnosis in traditional chinese medicine. J Tradit Complement Med. 2013;3:194–203.
- Lo L, Cheng T, Chen Y, Natsagdorj S, Chiang J. TCM tongue diagnosis index of early-stage breast cancer. Complement Ther Med. 2015;23:705–13.
- Picciani B, Souza T, Santos Vde C, Domingos T, Carneiro S, Avelleira J, Azulay D, Pinto J, Dias E. Geographic tongue and fissured tongue in 348 patients with psoriasis: correlation with disease severity. Sci World J. 2015;2015:1–7.

- Nanyue W, Youhua Y, Dawei H, Bin X, Jia L, Tongda L, Liyuan X, Zengyu S, Yanping C, Jia W. Pulse diagnosis signals analysis of fatty liver disease and cirrhosis patients by using machine learning. Sci World J. 2015;2015:1–9.
- 45. Wang Y, Fan X. Study on the relationship between left string-like pulse and liver disease. J Emerg Tradit Chinese Med. 2015;24:1193–4.
- 46. Bedford D. The ancient art of feeling the pulse. Br Heart J. 1951;13:423–37.
- Zhu W. Diagnostics of traditional Chinese medicine China Press of Traditional Chinese Medicine; 2007.
- WHO International Standard terminologies on traditional medicine in the Western Pacific region; 2010. https://iris.wpro.who.int/bitstream/handle/1 0665.1/5395/9789290612487_eng.pdf. Accessed 1 Sept 2019.
- Roberts K, Shooshan S, Rodriguez L, Abhyankar S, Kilicoglu H, Demner-Fushman D. The role of fine-grained annotations in supervised recognition of risk factors for heart disease from EHRs. J Biomed Inform. 2015;58(Suppl): S111–9.
- Uzuner O, South B, Shen S, DuVall S. 2010 i2b2/VA challenge on concepts, assertions, and relations in clinical text. J Am Med Inform Assn. 2011;18:552–6.
- Fan J, Yang E, Jiang M, Prasad R, Loomis R, Zisook D, Denny J, Xu H, Huang Y. Syntactic parsing of clinical text: guideline and corpus development with handling ill-formed sentences. J Am Med Inform Assn. 2013;20:1168–77.
- Raghavan P, Fosler-Lussier E, Lai A. Inter-annotator reliability of medical events, coreferences and temporal relations in clinical narratives by annotators with varying levels of clinical expertise. AMIA Annu Symp Proc. 2012;2012:1366–74.
- Boguslav M, Cohen K. Inter-annotator agreement and the upper limit on machine performance: evidence from biomedical natural language processing. Stud Health Technol Inform. 2017;245:298–302.
- Tang W, Hu J, Zhang H, Wu P, He H. Kappa coefficient: a popular measure of rater agreement. Shanghai Arch Psychiatry. 2015;27:62–7.
- Carletta J. Assessing agreement on classification tasks: the kappa statistic. Computational Linguistics. 1996;22:249–54.

Publisher's Note

Springer Nature remains neutral with regard to jurisdictional claims in published maps and institutional affiliations.

Ready to submit your research? Choose BMC and benefit from:

- fast, convenient online submission
- thorough peer review by experienced researchers in your field
- rapid publication on acceptance
- support for research data, including large and complex data types
- gold Open Access which fosters wider collaboration and increased citations
- maximum visibility for your research: over 100M website views per year

At BMC, research is always in progress.

Learn more biomedcentral.com/submissions

